Retül Cyclist Report Page 1 of 1

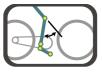


Personal Bicycle Fitting Report

Rider Information

Owen Robertson Age Male RIDING STYLE: Racing
GOALS:
INJURIES/PAIN:
FLEXBILITY: Medium
TRAINING VOL:

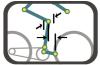
MEASUREMENTS & ANGLES



Knee Angle Flexion 109 deg
Knee Angle Extension 35 deg



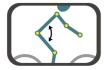
Ankle Maximum 99 deg
Ankle Minimum 73 deg
Ankle Range 26 deg



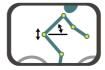
Knee Forward of Foot -14 mm
Knee Lateral Travel 21 mm



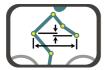
Knee Travel Tilt 1 deg



Hip Angle Closed 68 deg
Hip Angle Open 112 deg



Hip Vertical Travel 57 mm
Back Angle 50 deg



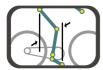
Hip to Wrist Vertical -53 mm
Hip to Wrist Horizontal 710 mm



Hip to Elbow Vertical

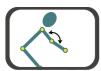
Hip to Elbow Horizontal

~~~~



Hip Foot Lateral Offset 1 mm

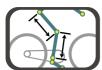




Elbow Angle




Forearm Angle ~~~~



Thigh Length Shin Length



## KNEE TRACING (FRONT VIEW)



### **BIKE & SESSION INFO**

427 mm

385 mm

MAKE/MODEL: Pinarello FP2
TYPE: Road
PEDALS: Clipless
HANDLEBAR: Drop
DATE/TIME: 2013/11/25 17:05
SIDE: right #5
DURATION: 0 sec
NOTES: Final Capture

### SITE INFO

NAME: Bespoke 2
OPERATOR: Helena Kvepa
ADDRESS: 143-145 Farringdon Road

London, EC1R 3AB UK PHONE: 020 7837 0647 WEBSITE: www.bespokecycling.com

THIS BIKE FIT PERFORMED USING THE RETÜL SYSTEM

